



# San Francisco State University Police Department

- Full Service Police Department
- 24 hours a day/7 Days/365 days a year
- SF State Campus Community (1 Mile),  
Downtown Campus & Tiburon

**Business Phone: 415-338-7200**

**Emergency Phone: 415-338-2222 or 911**

# CSU POLICE DEPARTMENTS

- Established in 1975 as a result of a 20% increase in crime on CSU campuses (45 years).
- CSU Northridge Police Departments as the 1<sup>st</sup> department in pilot program (1974).
- 23 Individual Campuses with their own PDs/Chiefs.
- 2 of 23 are under SAEM, the rest Administration & Finance.
- San Francisco State Police Department has been in SF State University since 1977 (43 years).

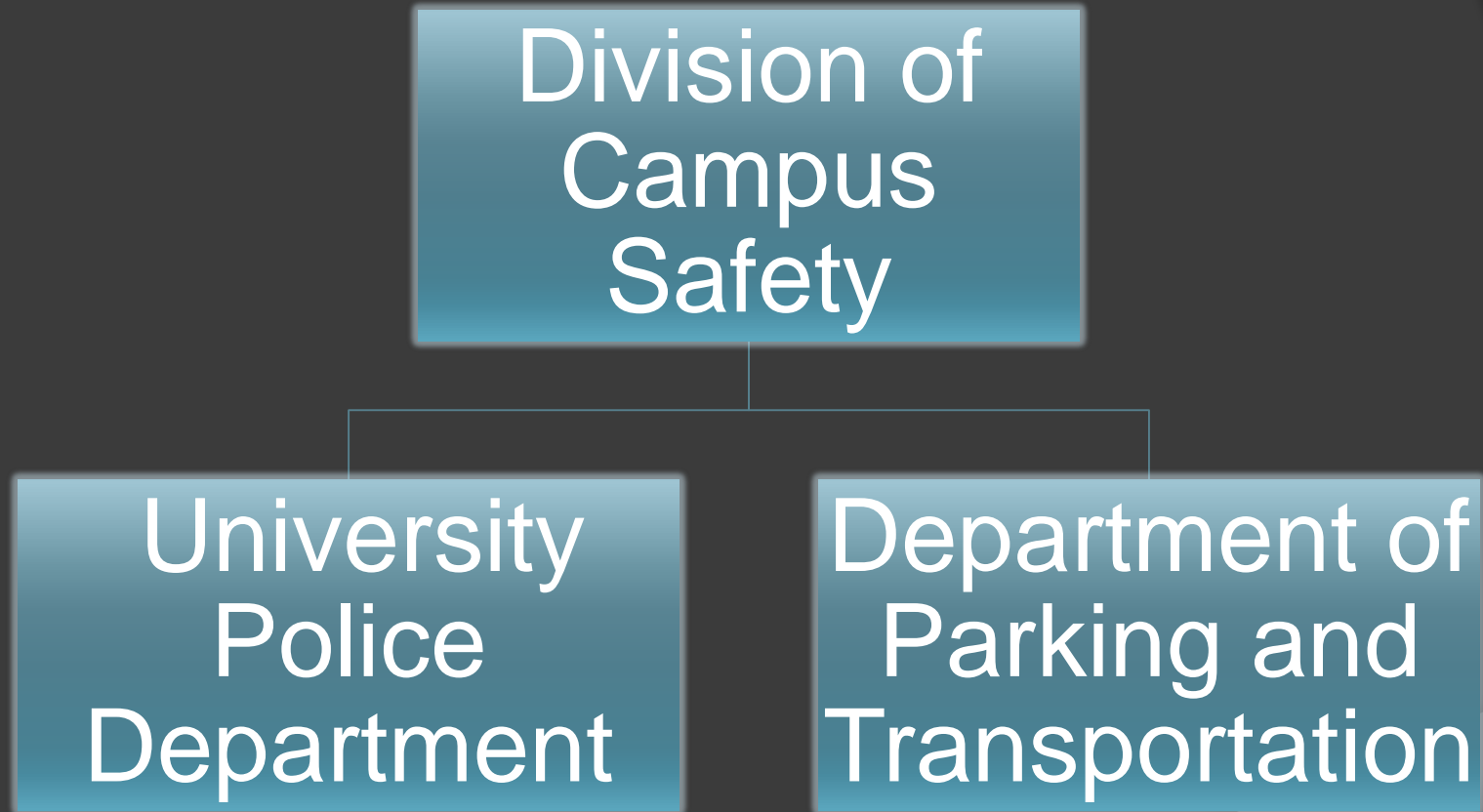
# MISSION STATEMENT

- The San Francisco State University Police Department is a diverse organization that prides itself with delivering professional community policing with integrity and sensitivity.

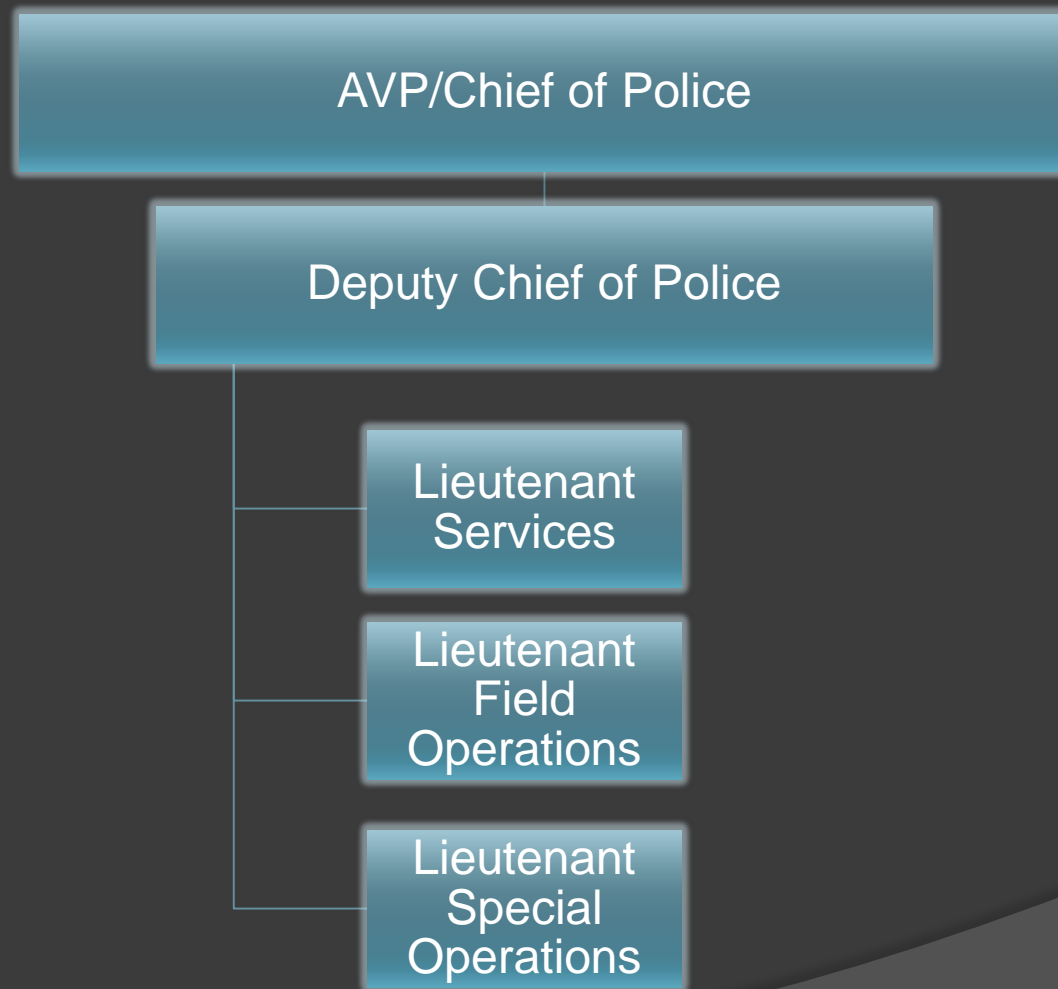
# BUDGET

- ◎ 4.2M annual (2020-2021)
- ◎ 45 (actual) DCS employees (Ft/Pt)
- ◎ 86% (\$3.6M) - Personnel Funding (salaries, mandated trainings, overtime, shift differential and stipend pay) – decreased by \$775K due to positions being frozen.
- ◎ 14% (\$600K) - Operations/Equipment Funding

# ORGANIZATIONAL STRUCTURE



# UNIVERSITY POLICE DEPARTMENT



# Field Operations Division



```
graph TD; A[Field Operations Division] --> B[Uniformed Sworn Patrol Officers]; A --> C[Uniformed Community Service Specialist (CSS)];
```

Uniformed Sworn  
Patrol Officers

Uniformed  
Community  
Service Specialist  
(CSS)

## Services Division



```
graph TD; SD[Services Division] --- CRD[Communications & Records/Dispatch]; SD --- IT[Information Technology]; SD --- I[Investigations]; SD --- CL[Community Liaison]; SD --- PE[Property & Evidence]; SD --- PD[Professional Development];
```

The diagram is an organizational chart for the Services Division. At the top is a teal box labeled 'Services Division'. A vertical line descends from this box and connects to a horizontal line. From this horizontal line, six vertical lines descend to a row of six teal boxes. From left to right, these boxes are labeled: 'Communications & Records/Dispatch', 'Information Technology', 'Investigations', 'Community Liaison', 'Property & Evidence', and 'Professional Development'. The boxes for 'Information Technology' through 'Professional Development' are of equal width, while the first box on the left is wider.

Communications  
& Records/Dispatch

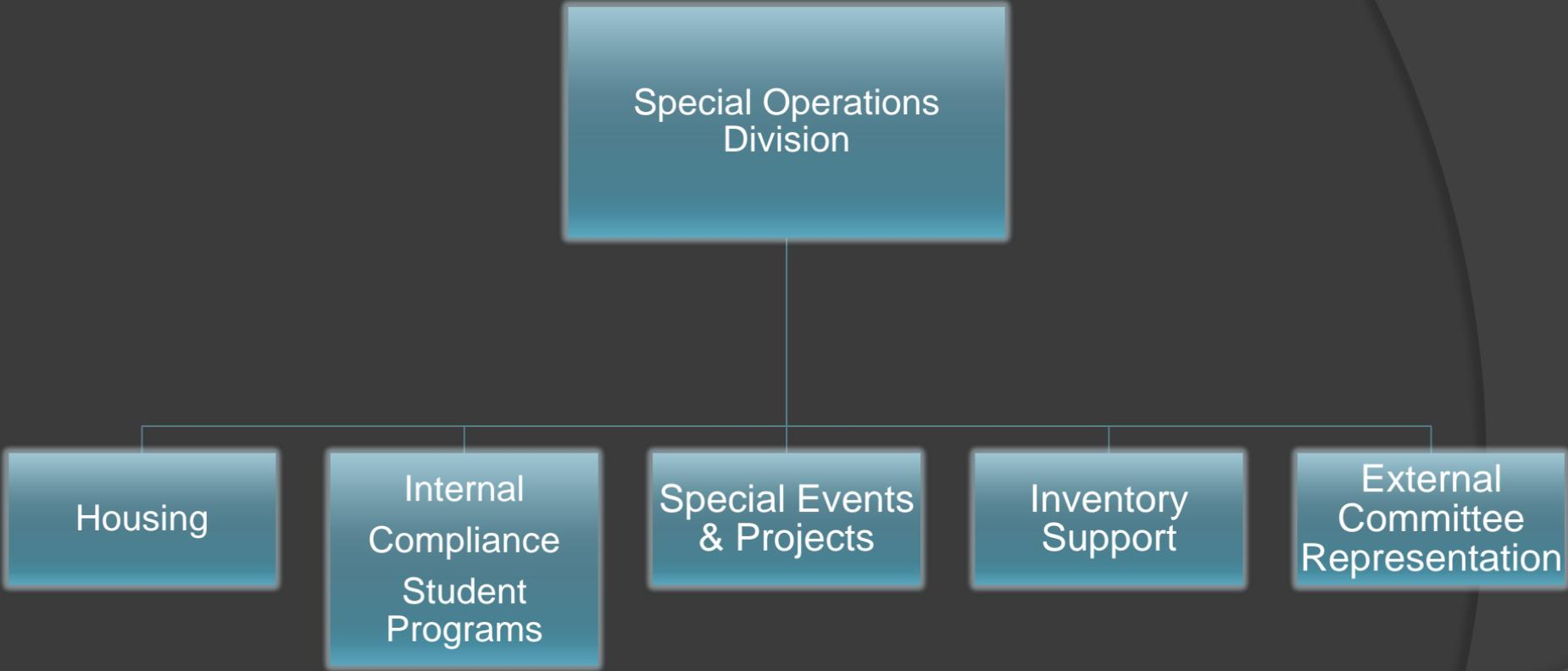
Information  
Technology

Investigations

Community  
Liaison

Property &  
Evidence

Professional  
Development



```
graph TD; A[Special Operations Division] --> B[Housing]; A --> C[Internal Compliance Student Programs]; A --> D[Special Events & Projects]; A --> E[Inventory Support]; A --> F[External Committee Representation];
```

Special Operations  
Division

Housing

Internal  
Compliance  
Student  
Programs

Special Events  
& Projects

Inventory  
Support

External  
Committee  
Representation

# DISPATCH CENTER

- ⦿ 7,380 calls for service dispatched (2019)
- ⦿ Officer/CSS generated radio traffic
- ⦿ Emergency calls
- ⦿ Notifications to SFPD
- ⦿ 112 Maintenance calls after hours
- ⦿ No call taker

# STAFFING

- 29 sworn positions
- 8 vacant sworn positions
- 2 administrative
- 21 Community Service Specialist (CSS) positions
- 3 vacant CSS positions (1ft/2pt)
- 4 Dispatch positions

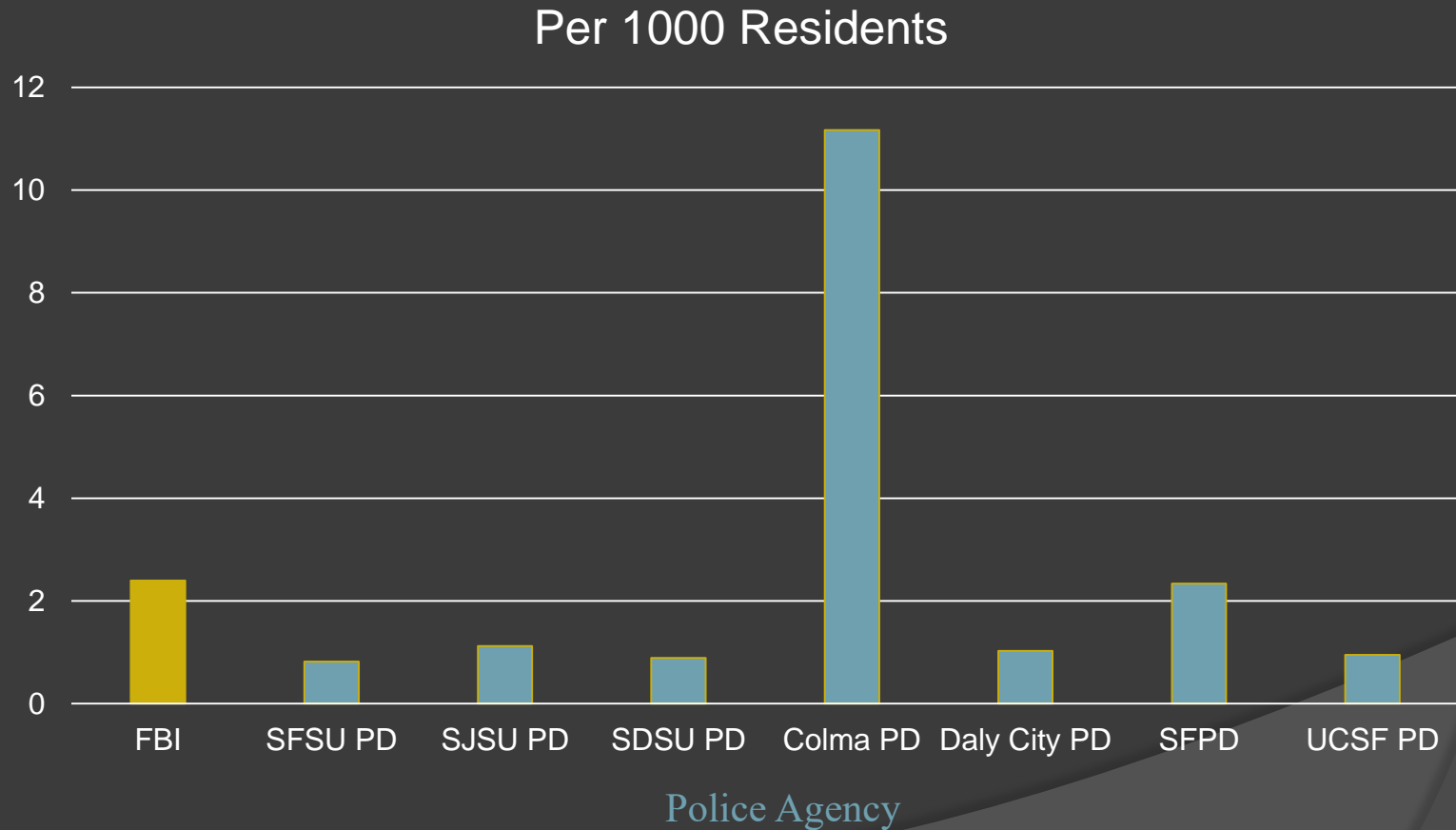
# POPULATION

FBI recommendation of 2.4 officers per 1000 population

	Total Population	Officers	Per 1K Pop.
SFSU PD	35,000	29	(0.54) 0.82
SJSU PD	33,000	37	1.12
SDSU PD	39,367	35	0.89
Colma PD	1,729	19	11.17
Daly City PD	107,748	111	1.03
SFPD	881,549	2,071	2.34
UCSF PD	60,000	57	0.95

# OFFICERS PER CAPITA RATIO

**FBI 2.4 officers/1K population**





**Available to SF State University  
Beginning January 1, 2021**



# SF State PD

- Citizen's Academy
- Rape Aggression Defense Training (R.A.D.)
- General Safety, Crime Prevention, New Employee, Active Threat Presentations
- Internet Purchase/Exchange Location
- Livescan & Fingerprinting Services
- Safety Escort Program



# Community Events

- Coffee with a Cop
- Badges and Boba
- Campus Tabling Events

# Annual Data Summary

	2016	2017	2018	2019	2020
Calls for Service	8,605	8,143	7,009	7,380	4,612
Criminal Reports	549	496	409	400	214
Non-Criminal Reports	546	426	428	412	191
Foot Patrols	4,973	5,525	6,806	8,118	7,242
Passing Checks	6,151	8,891	9,909	10,624	15,180
Citations Issued	997	872	579	655	142

# 2019

- 27,589 incidents
- 75.58 incidents per day (24 hours)
- 3.14 incidents per hour + follow up investigations
- Noticeable amount of gun related calls in area
- Park Merced, Winston Drive, Lakeshore

# 2019 Crimes Statistics

- ◎ 22 Mental Health Detention 5150 W&I
- ◎ 168 Alcohol/Drug/Medical Calls
- ◎ 22 Burglary
- ◎ 20 Sexual Assaults
- ◎ 7 Robbery
- ◎ 122 Petty/Grand Thefts
- ◎ 13 Warrant
- ◎ 3 Domestic Violence
- ◎ 1 Person with deadly weapon (knife)

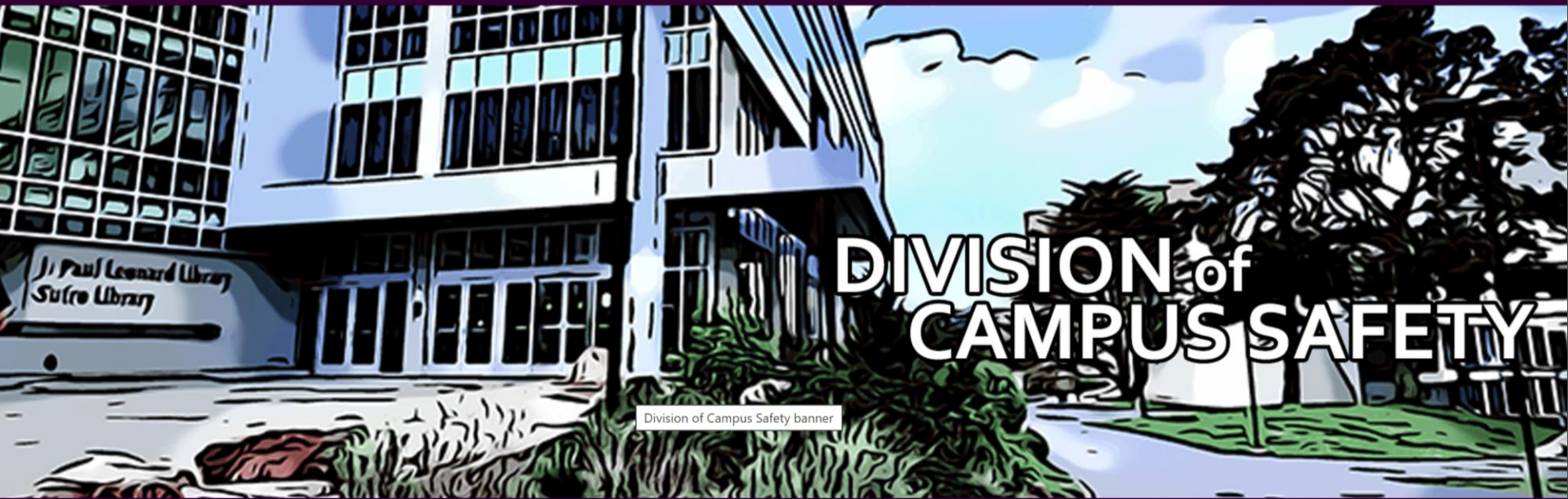
## DIVISION OF CAMPUS SAFETY

### Contact Information

In case of EMERGENCY  
dial 9-1-1 from a campus phone line  
or (415) 338-2222 from a cell phone.  
Non-emergency: (415) 338-7200

### University Police Department

Open 24 hours/365 days  
PARTNERING WITH THE COMMUNITY  
TO MAKE SAFETY HAPPEN.



Division of Campus Safety banner

[University Police Department](#)

[Parking and Transportation](#)

[Contact Us](#)

[upd.sfsu.edu](http://upd.sfsu.edu)



**Business Phone: 415-338-7200**

**Emergency: 415-338-2222 or Call/Text 911**

# Get social with us!



@sfstatepd